

# ZENITH

Vox

A flexible and dynamic task and drafting chair.

# **VOX TASK CHAIR & DRAFTING CHAIR**

### FEATURES

VOX TASK CHAIR and DRAFTING CHAIR are versatile in style, functionality and customisation, for ideal comfort and individualism. Both models are available with plastic components, with or without arms, multifunctional arms, mesh back, height adjustable seat and seat depth adjustment to facilitate and support optimal ergonomics in the workplace environment. They are also available with optional adjustable lumbar for a variety of movements and postures. An optional headrest is available to Asia only. VOX TASK CHAIR comes with a tension and recliner backrest. VOX DRAFTING CHAIR with a footring.



### **FINISHES AUS & NZ**

#### Mesh back:



Seat pad: Gabriel Medley or COM




#### M60999 Base: Black

Plastic components: Black or grey (Grey available on task chair only) Gas lift: Chrome Castors: Black

Footring: Chrome

## **FINISHES ASIA**



Dandelion Marigold Bittersweet

### Seat pad: Gabriel Medley or COM





M66010 M67006 M68002 Base: Black Plastic components: Black or grey Gas lift: Chrome Castors: Black Footring: Chrome

#### CERTIFICATION



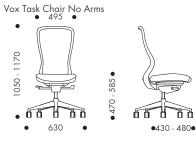
(BIFMA & AFRDI applicable to VOX task chair only)

# ZENITH

# **VOX TASK CHAIR**

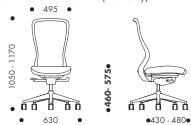
	AT THE	A TAN
STANDARD & OPTIONAL FEATURES/FINISHES	VOX TASK CHAIR NO ARMS	VOX TASK CHAIR
Plastic components	•	•
Mesh back	•	•
Height adjustable seat	•	•
Multifunctional arms	_	•
Tension and recliner backrest	•	•
Seat depth adjustment	•	•
Castors	•	•
Adjustable lumbar	+	+
Headrest (Asia only)	+	+
		Standard feature – Not available + Optional featu

# DIMENSIONS





Vox Task Chair No Arms (Asia Only)

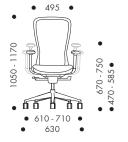




A

A

Ä



Vox Task Chair

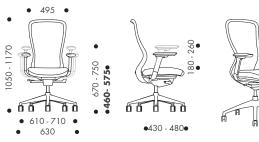


A

h

à


Vox Task Chair (Asia Only)



66

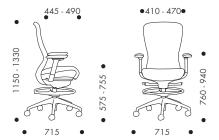
# ZENITH

# **DRAFTING CHAIR**



# DIMENSIONS

Vox Drafting Chair with or without armrests





# **VOX TASK CHAIR & DRAFTING CHAIR**

#### CARE & MAINTENANCE METAL

For general cleaning use a soft clean cloth and a mild detergent in warm water. Wipe the surface gently to remove dust or marks. Always rinse after cleaning with fresh water to remove any remaining detergent.

## **POWDER COAT**

Remove loose deposits with a wet sponge (avoid scratching the surface by dry dusting). Use a soft clean cloth and mild detergent in warm water. Wipe the powdercoating to remove dust, salt or other deposits. Always rinse after cleaning with fresh water to remove any remaining detergent. In some cases, strong solvents recommended for thinning various types of paints and also for cleaning up are harmful to the extended life of the powder coated surface. These solvents should not be used for cleaning purposes.

# FABRIC

Gently spot clean excess liquid from the fabric surface. Do not saturate or scrub the fabric with water or cleaning liquids. Every fabric composition varies and the individual fabric supplier should be contacted for further fabric care instructions.

## PLASTIC

Use a damp cloth and mild cleaning product. Dry with a soft cloth. Do not use abrasive cleaning agents or cloths.

